

ULTRA LOW PRESSURE TRANSMITTER ULP Series

The ULP series is used to measure differential pressure between an area and a reference space. It combines precision high sensitivity silicon sensing capabilities and the latest in ASIC technology with Dynamic Self Compensation. Standard features include: Bi-directional pressure ranges, selectable output, and on-board auto-zeroing. A built-in alarm relay output and LCD are optional. Several accessories are available.

SPECIFIC ATION.

SPECIFICATION	
Pressure Ranges	(1) ±1", 0-1", ±0.5", 0-0.5" WC,
	±250, 0-250, ±125, 0-125 Pa
	(2) ±0.25", 0-0.25", ±0.125", 0-0.125" WC
	±60, 0-60, ±30, 0-30 Pa
Accuracy	± 1% FS of selected range
Stability	± 1% FS (1 year)
Thermal Effect	± 2% FS max ,
	10 - 40°C (50 - 104°F)
Response Time	5 or 30 Seconds,
'	(switch selectable)
	100 "WC (24.9 kPa) for ULP1,
	40 "WC (9.96 kPa) for ULP1
Burst Pressure	200 "WC (49.8 kPa) for ULP1,
	80 "WC (19.9 kPa) for ULP2
Operating Conditions.	
J	0 - 90 %RH non-condensing
Storage Temperature	40 - 95°C (-40 - 203°F)
Media Compatibility	Dry air or inert gas
	Pushbutton or digital input
•	2Ut0-7010
Power Supply	24 Vac/dc ± 10%
Power Consumption	55 mA max. with relay option
	Negligible over specified
	operating range
Protection Circuitry	Reverse voltage protected and
	output limited
Output Signal	4-20 mA (3-wire), 0-5 or 0-10 Vdc
	(3-wire), field selectable 750 Ω max (4-20 mA),
Output Drive	
	2 KΩ min (voltage)
Wiring Connections	
	(14 to 22 AWG)
Pressure Connections.	Barbed ports for 1/8" to 3/16" ID
	tubing
Conduit Connection	Access hole for 1/2" NPT conduit
	or cable gland
Enclosure	Grey ABS with gasket, UL94-5VB
	IP65 (NEMA 4X)
	145 W x 101 H x 63 D mm
	(5.7" x 4.0" x 2.5")
Weight	260 g (9.2 oz)



PART NUMBER SELECTED

PRODUCT SELECTION INFORMATION:

	RODUCT SEEECHORINI ORMATION.					
MODEL Product Description						
U	LP	Ultra Low Pressure Transmitter				
		CODE	Options			
		A B	Standard LCD Displ	ay		
			CODE	Pressure	Pangos	
				Fiessure	nanges	
			1	±1, 0-1, ±0.	.5, 0-0.5"WC /±250, 0-250, ±125, 0-125 Pa	
			2	±0.25, 0-0.2	25, ±0.125, 0-0.125"W.C./±60, 0-60, ±30, 0-30 Pa	
		- '				
				CODE	Alarm Output	
				R	Alarm relay, N.O. 2 Amp	
	1	. ↓	. ↓	. ↓		
	•	▼	Y	▼		

 $Greystone\ Energy\ Systems, Inc.\ reserves\ the\ right\ to\ make\ design\ modifications\ without\ prior\ notice.$

OPTIONAL LCD DISPLAY

Display Size	38.1 x 16.5 mm (1.5" x 0.65")
Digit Height	11.43 mm (0.45")
Symbols	" WC, Pa
Backlight	Enable/disable (switch selectable)

OPTIONAL ALARM FUNCTIONS

Alarm Relay Output	N.O. contact, 2 Amps @ 120 Vac
	or 30 Vdc
Alarm Relay Trip Point	Adjustable over the pressure
	range (forward or reverse acting)
Alarm Relay Delay	10 or 60 Seconds, switch selectable









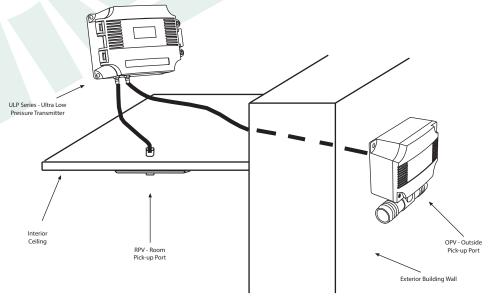


TYPICAL INSTALLATION:

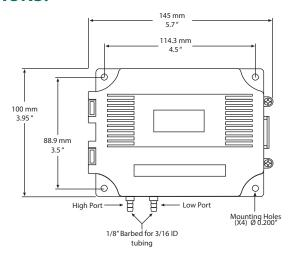
For complete installation and wiring details, please refer to the product installation instructions.

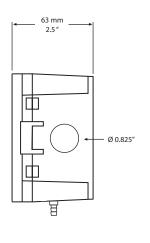
The ULP mounts on any surface using the four holes provided on the base of the unit. Make sure there is enough space around the unit to connect the pressure tubing without kinking and avoid locations where severe vibrations or excessive moisture are present.

The unit may be mounted in any position but typically is installed on a vertical surface with pressure ports on the bottom and the cable entrance on the right. The enclosure has a standard opening for a 1/2" conduit and may be installed with either conduit and a conduit coupler or a cable gland type fitting.



DIMENSIONS:





Greystone Energy Systems, Inc. reserves the right to make design modifications without prior notice.



Greystone Energy Systems, Inc. 150 English Drive, Moncton, New Brunswick, Canada E1E 4G7

(506) 853-3057 Fax: (506) 853-6014 North America: 1-800-561-5611 e-mail: mail@greystoneenergy.com www.greystoneenergy.com









Greystone Energy Systems Inc. is one of North America's largest ISO registered manufacturers of HVAC sensors and transmitters for Building Automation Management Systems.

We have conscientiously established a worldwide reputation as an industry leader by maintaining leadingedge design technology, prompt technical support, and a commitment to on-time deliveries. We take pride in our Quality Management System which is ISO 9001 certified, assuring our customers of consistent product reliability.