POWER MONITOR WHT Series

FC

Precision power monitoring

FEATURES:

Σ

Ш

S

>

S

≻ ₪

ш Z

- Measures voltages up to 600 Vac directly (Up to 32000 Vac with the use of PT's)
- Models for support of 0.333 Vac safe CT's or 5 Amp CT's
- Standard analog 4-20 mA and pulsed outputs
- Optional BACnet® or Modbus output
- Optional on-board data logging
- IP65/NEMA 4 enclosure



Peace of mind through reliable power monitoring

GREYSTONE HAS AN ISO 9001 REGISTERED QUALITY SYSTEM

DESCRIPTION:

The WHT is a two processor based power monitoring device that monitors and records numerous power system parameters. It continuously measures voltage and current to calculate and display over 57 values. Voltages of 120 to 600V can be monitored without the need of potential transformers. Voltages of 601 to 32000 V can be monitored with the use of potential transformers. All scaling calculations are handled by the meter.

The WHT comes standard in an IP65/NEMA 4 rated enclosure ready to be mounted. A data port is provided on the front interface for easy setup and trend retrieval via desktop software. Built for the future, the WHT allows for upgrades through the data port.

FEATURES:

- NEMA 4 enclosure
- KWH Accuracy class 0.5% ANSI C12.20 for meter alone with unmatched CT's OR for meter with factory calibrated matched CT's
- Data port for setup and trend retrieval
- Measure voltages up to 32000 VAC (voltages over 600 Vac require the use of a potential transformer, not included)
- Supports 0.333V safe CT's and 5 AMP CT's (must use optional 5 AMP adapter board)

SPECIFICATIONS:

Supply Voltage	$.24 \text{Vac} \pm 10\% 60 \text{Hz}$
Supply Current	
Monitored Voltage	Line to Line: 120 to 600 Vac
-	Line to Line with potential
	transformer: 601 to 32000 Vac
Monitored Current	.5 - 6000 Amp using current
	transformers
System Type	
	3-Wire Single Phase
	4-Wire Wye
	3-Wire Delta
	4-Wire Delta
Communication Data Port	
	software
	.BACnet [®] MS/TP or Modbus RTU
Analog Output	
Accuracy	.0.5% full scale

- Supports 1V and 2V CT's (must use GES-2VT/1V-ADPTR)
- BACnet® MSTP and Modbus RTU available
- Password protected configuration
- Powered by separate 24 Vac supply
- On-board data logging
- Auto-configuration
- Upgradable firmware through data port
- Bi-directional power measurement
- California Solar Initative (CSI) approved

Maximum Loop	.Supply Voltage: 30 Vdc
	Max. Impedance: 850Ω @ 24 Vdc
Digital Output	
	state FET switch
Rated Voltage	
Rated Current	.00 mA maximum
Operating Temperature	
Opertaing Humidity	.0 - 95% (non-condensing)
Enclosure	.IP65/NEMA 4, UL94-5VA
Dimensions	.16.5 x 16.5 x 10.1 cm
	(6.5" x 6.5" x 4")
Weight	.1.4 kg (3.1 lb)
Approvals	
RoHS Statement	.Yes
Warranty	

PRODUCT ORDERING INFORMATION:

MODEL WHT	Product Description Power Monitor Series			
	CODE 200 250	CT Input 0.333 Vac Input 5 Amp Input		
		CODE Optional Communications Output BAC BACnet® Communications Modbus Communications		
			CODE Options T Trend Data Logging	
WHT	200	BAC	-	

Greystone Energy Systems, Inc. reserves the right to make design modifications without prior notice.

Note: CT's and PT's are ordered separately and not included in the above part numbers. Contact Greystone for CT and PT availablility



PARAMETERS:

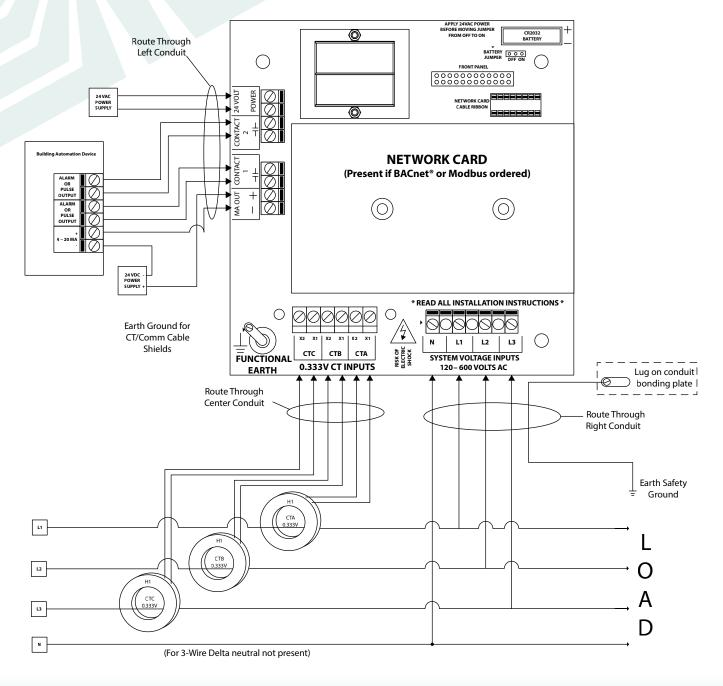
Parameters that can be assigned to 4-20 mA output:

- Total positive KW
- Total bi-directional KW (12 mA = 0 KW)
- Total sliding window KW (user configured, 5 to 60 min.)
- Peak sliding window KW
- Total KVA
- Total PF
- Average system volts
- Average system amps

Parameters that can be assigned to digital outputs:

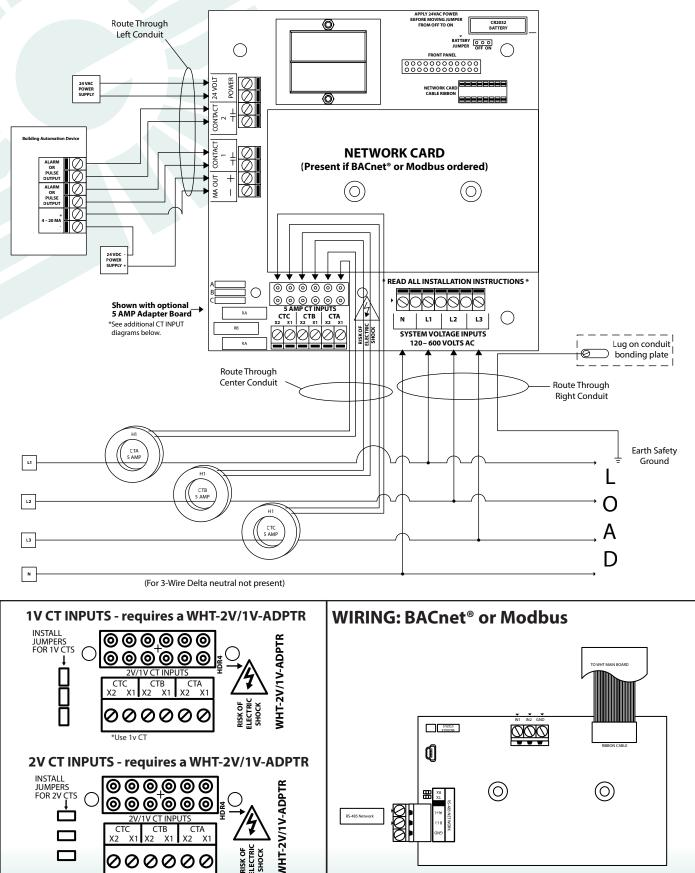
- Positive KWH pulse
- Negative KWH pulse
- Low volts alarm
- Unbalanced volts alarm
- Low or unbalanced volts alarm

WIRING: (WHT200) 0.333 V Current Transformers, 3-Phase Power Systems:





WIRING: (WHT250) 5 Amp Current Transformers, 3-Phase Power Systems:



 \bigcirc

圌

RS-485 Net

 \bigcirc

000000

V/1V CT INPLIT CTB C 2 X1 X2 CTA

000000

X1

RISK OF ELECTRIC SHOCK

X1 X2

X2

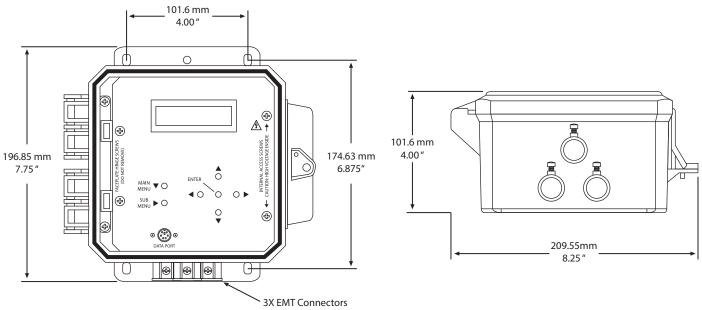
*Use 2v CT

PARAMETERS (BACnet® or Modbus):

Parameters Availab	le Via Display/Network
Total KW	Phase B Amps
Total Sliding Window KW (period programmable 5-60 minutes)	Phase C Amps
Total KVAR	Total Positive KWh
Total KVA	Total Negative KWH
Phase A KW	Total Absolute KWH (Sum of positive and negative)
Phase B KW	Total Net KWH (Positive minus negative)
Phase C KW	Phase A Positive KWH
Phase A KVAR	Phase B Positive KWH
Phase B KVAR	Phase C Positive KWH
Phase C KVAR	Phase A Negative KWH
Phase A KVA	Phase B Negative KWH
Phase B KVA	Phase C Negative KWH
Phase C KVA	Total Positive KVARH
Total PF	Total Negative KVARH
Phase A PF	Total Absolute KVARH
Phase B PF	Total Net KVARH
Phase C PF	Phase A Positive KVARH
Average L-N Volts	Phase B Positive KVARH
Average L-L Volts	Phase C Positive KVARH
L1-L2 Volts*	Phase A Negative KVARH
L2-L3 Volts*	Phase B Negative KVARH
L3-L1 Volts*	Phase C Negative KVARH
L1-N Volts*	Timestamp (When energy counters were last cleared)
L2-N Volts*	Peak Sliding Window KW (since last cleared)
L3-N Volts*	Timestamp (when Peak Sliding Window occured)
Average Amps	Timestamp (when Peak Sliding Window KW was last cleared)
Phase A Amps	
For Delta System For WYE System	

Phase A = L1-L2Phase B = L2-L3Phase C = L3-L1 For WYE System Phase A = L1-NPhase B = L2-NPhase C = L3-N

DIMENSIONS:





ACCESSORIES:



WHT-SOFTWARE - The desktop software is conveniently loaded on a USB drive. This software will enable you to easily and conveniently interact with the WHT intelligent power monitor via the data cable. You can quickly program one power monitor, save to your desktop/laptop and then program several more power monitors in a timely fashion. You will also be able to download the information from the WHT and analyze the data.



WHT-CABLE - The WHT-CABLE is a 0.9 m (36") data cable which is required to interact with the WHT via the desktop software. LED lights indicate when the desktop software is transmitting data to the WHT intelligent power monitor and when data is being downloaded into the computer.



WHT-485 - The WHT-485 is a communication module for the WHT intelligent power monitor. It reads data from the WHT's main processor, formats the data, and transmits it to a network. It allows all of the power system parameters measured by the WHT to be monitored over a single pair of wires. The WHT-485 contains BACnet[®] and Modbus communication protocols. The chosen communication protocol is selected either through the front panel display/keypad or the desktop software. The WHT-485 features 2 contact-closure inputs for monitoring external equipment. Each input can be configured to read contact state (On/Off) or as a pulse counter to count pulses from flow meters or other power meters. In the pulse counter mode, a clear command is available to reset the pulse count when desired.



WHT-2V/1V-ADPTR - Use this adapter board to retrofit the WHT to accept safe CTs with either 2V or 1V secondary output. The same board can be used for either application. Just change the DIP switches to the configuration you need.

A3504 - The A3504 is a 9-pole disconnect switch block that provides a means for disconnecting power monitoring equipment. It provides isolation from line voltage and will short out and disconnect current transformer secondaries, preventing transformer damage that may occur when the circuit is opened under load. One side of the switch is connected to the circuits being measured; the other side of the switch is connected to the power monitoring equipment. The black plastic cover is constructed so that all switches must be in the closed position before the cover can be sealed.



GREYSTONE

Greystone Energy Systems, Inc. 150 English Drive, Moncton, New Brunswick, Canada E1E 4G7

(506) 853-3057 Fax: (506) 853-6014 North America: 1-800-561-5611 e-mail: mail@greystoneenergy.com www.greystoneenergy.com



Greystone Energy Systems Inc. is one of North America's largest ISO registered manufacturers of HVAC/R sensors and transmitters for Building Automation Management Systems. We have conscientiously established a worldwide reputation as an industry leader by maintaining leadingedge design technology, prompt technical support, and a commitment to on-time deliveries. We take pride in our Quality Management System which is ISO 9001 certified, assuring our customers of consistent product reliability.