

The HANTRC series network temperature/RH sensor features embedded BACnet® and ModBus communication and is available in several configurations for the most efficient monitoring and control solution. The basic unit accurately measures room temperature. Optional features include RH measurement, up/down setpoint control, a local override function, a control relay output and a fan speed switch.

The device connects to an RS-485 MS/TP network to offer a single-point solution for control of indoor air quality and comfort. Features include a back-lit LCD and user menu for easy installation, field-proven sensors and user input controls to add local setpoint and override functions at the same network point.

SPECIFICATION:

.. 20-28 Vac/dc Power Supply..... (non-isolated half-wave rectified) .35 mA max @ 24Vdc Consumption.... Protection Circuitry.....Reverse voltage protected, overvoltage protected Operation Conditions.. 0°-50°C (32°-122°F), 0-95% RH non-condensing. Sensor Coverage Area 100 m² (1000 ft²) typical Wiring Connections......Screw terminal block (14 to 22 AWG) External Dimensions 84mm W x 119mm H x 29mm D (3.3" x 4.7" x 1.15") Enclosure Ratings..... .IP30 (NEMA 1)

Communications Interface:

communications interrace.	
Hardware	. 2-wire RS-485
Software	.Native BACnet® or Modbus MS/TP
	protocol, menu selectable
Baud Rate	Locally set from 300 to 76800
	.Locally set to 0-127 for BACnet® or
_	1-255 for Modbus
	(Factory default is 3),
	(63 devices max on one daisy chain)

LCD Display:

Resolution	0.5° or 1°C/F selectable, 1% RH
Size	38.1 mm x 16.5 mm (1.5" w x 0.65" h),
	3 digit
Backlight	Auto-dimming, Enable/disable via
-	jumper
Viewed Values	Temperature Only, RH Only or
	alternating Temperature/RH
	(RH requires optional RH signal)

Temperature Signal:

Sensing Element	10K thermistor, ±0.1°C (±0.18°F)
Range	0° to 50°C (32° to 122°F)

Optional RH Signal:

Sensing Element	I nermoset polymer based capacitive
Accuracy	± 1% (20 to 80% RH)
Range	0 - 100% RH, non-condensing
Resolution	1% RH
Hysteresis	± 3% RH
Response Time	15 seconds typical
Stability	± 1.2% RH typical @ 50% RH in 5 years

Optional Setpoint Control:

Optional Setpoint Control:	
User Interface	Front panel Up/Down Buttons available
	via BACnet® or ModBus
Setpoint Mode	Temperature (°C/°F) or RH, menu
·	selectable. (Factory default is
	Temperature & °C)
Adjustable Setpoint Range	10° to 30°C, 50° to 86°F or 10 to 85% RH
,	menu selectable (Factory default is 18°
	to 24°C)
Minimum Span	4° C/F or 10% RH
Temp. Setpoint Resolution	0.5° or 1°, menu selectable (Factory
	default is 1°)

HIGH ACCURACY ROOM TEMPERATURE /RH SENSOR w/ BACnet® or ModBus Communications HANTRC Series



PART NUMBER SELECTED

PRODUCT SELECTION INFORMATION:

МОІ	DEL	Product Description
HAN	TRC	High Accuracy Network Sensor w/ BACnet or Modbus Communications

	CODE	LCD Display		
	N L	Concealed Viewable		
	CODE T RH		Configurations	
			Temperatu Temperatu	re Only re & Humidity
			CODE	Options (Multiple selections can be made) (Leave blank if no options required)
			P S F R	Setpoint Adjustment, 2 button up/down Momentary Override Switch - N.O. Fanspeed Switch, 5 Position Relay Output
	↓ ·	↓	—	

Greystone Energy Systems Inc. reserves the right to make design modifications without prior notice.

e Optional Override Switch:

User Interface	Front pan	el button ava	ilable via BACne	t® or ModBus
Override Status	Via BACne	et® or ModBu	ıs "OCC" seame	nt lights on LCD

Optional Fanspeed Switch:

,	User Interface	Side panel, 5 position available via BACnet® or ModBus
	Indication	Off, Auto, Low, Mid, high switch position indicators

Optional Relay Output:

Contact Ratings...... Form A contact (N.O.), 2 Amps @ 140 Vac, 2 Amps @ 30 Vdc Relay Activation Via BACnet® or ModBus









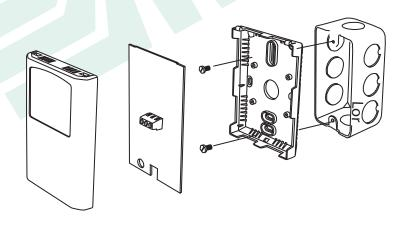


TYPICAL INSTALLATION:

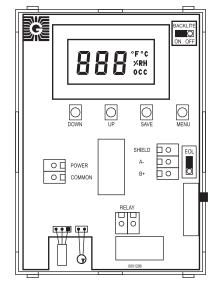
For complete installation and wiring details, please refer to the product installation instructions.

The HANTRC series can be mounted directly to a single gang electrical box or directly to a wall. The backplate includes many mounting hole configurations to allow for mounting on a variety of electrical boxes.

The HANTRC has a screw block terminal provided for connection to the Building Automation System.



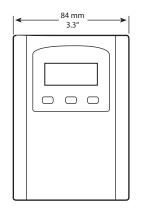
PCB/WIRING INFORMATION

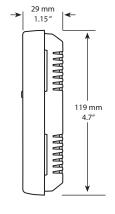


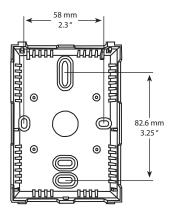
Terminal	Function
POWER	From +20-28 Vac/dc of controller or power supply
COMMON	To GND or COMMON of controller
B +	To + of communications bus
A -	To - of communications bus
SHIELD	To communications bus shield
RELAY	To digital input of controller

^{*} Some models do not have all these features

DIMENSIONS:







Greystone Energy Systems Inc. reserves the right to make design modifications without prior notice.



Greystone Energy Systems Inc. 150 English Drive, Moncton, New Brunswick, Canada E1E 4G7

(506) 853-3057 Fax: (506) 853-6014 North America: 1-800-561-5611 e-mail: mail@greystoneenergy.com web site: www.greystoneenergy.com









Greystone Energy Systems Inc. is one of North America's largest ISO registered manufacturers of HVAC/R sensors and transmitters for Building Automation Management Systems.

We have conscientiously established a worldwide reputation as an industry leader by maintaining leadingedge design technology, prompt technical support, and a commitment to on-time deliveries. We take pride in our Quality Management System which is ISO 9001 certified, assuring our customers of consistent product reliability.